



Oral Health Pack



October 2023 Activity Pack

Whittington Health NHS Trust Oral Health Improvement Team



Remember it's important to look after your teeth this Autumn. Make sure to maintain good a daily oral health routine.



- 1. Limit the frequency of sweet treats
 - 2. Enjoy sweet treats with meals
- 3. Wash down your sugary treats with water
- 4. Brush your teeth twice a day with pea size of fluoride toothpaste especially at night-time
 - 5. Remember to spit but do not rinse




Healthy October Halloween treats









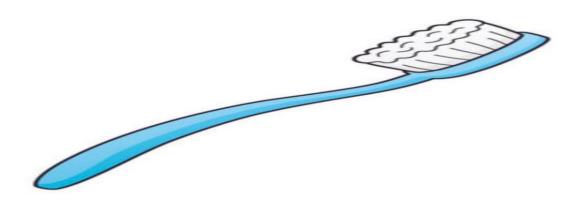


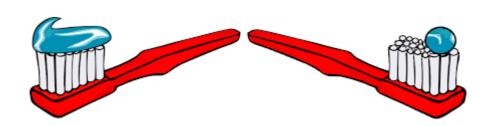





Draw the right amount of toothpaste on toothbrush!








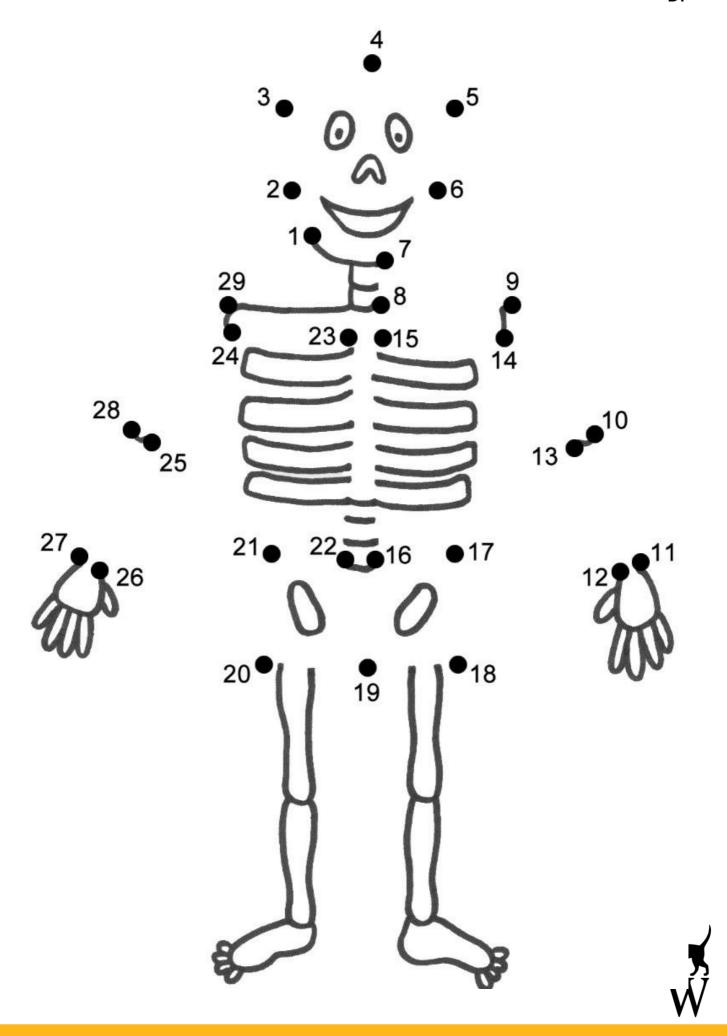












Healthy food and oral health word search

F	R	U	I	Т	S	M	Т
M	I	L	K	Т	Н	0	0
V	Е	G	G	I	Е	0	0
W	Α	Т	Е	R	В	N	Т
Р	R	0	Т	Е	I	N	Н
	E	L	Р	Р	A	Т	В
Т	W	I	С	Е	N	Н	R
X	Y	Т	D	A	Υ	G	U
S	M		G	0	R	1	S
Α	E	Р	Т	W	Е	N	Н
K	Т	S	I	Т	N	E	D

FRUIT DENTIST NIGHT

VEGGIE TOOTHBRUSH MOON

MILK TWO

WATER TWICE

PROTEIN SPIT

APPLE PEA





Brush your teeth twice a day using a fluoride toothpaste. Then when you have finished spit your toothpaste out, but do not rinse!

புளோரைடு பற்பசையைப் பயன்படுத்தி ஒரு நாளைக்கு இரண்டு முறை பல் துலக்கவும். பின்னர் நீங்கள் உங்கள் பல்பசையை வெளியே துப்பி முடிந்ததும் மறுபடி அலச வேண்டாம்!

Caday ama rumeyso
ilkahaaga laba jeer maalintii
adigoo isticmaalaya
daawada cadayga ilkaha ee
Fluoride leh. Kadib markaad
dhamaysatid waa tufi kartaa
daawada ilkaha ee laakiin
ha biyo raacsiin!

ਫਲੋਰਾਈਡ ਟੁੱਥਪੇਸਟ ਦੀ ਵਰਤੋਂ ਕਰਦੇ ਹੋਏ ਦਿਨ ਵਿੱਚ ਦੋ ਵਾਰੀ ਆਪਣੇ ਦੰਦਾਂ ਉੱਤੇ ਬੁਰਸ਼ ਕਰੋ। ਫੇਰ ਜਦੋਂ ਤੁਸੀਂ ਆਪਣੇ ਟੁੱਥ ਪੇਸਟ ਨੂੰ ਥੁੱਕ ਰਾਹੀਂ ਪੂਰਾ ਬਾਹਰ ਕੱਢ ਦਿੰਦੇ ਹੋ, ਤਾਂ ਕੁਰਲੀ ਨਾ ਕਰੋ!

ફ્લોરાઇડ ટૂથપેસ્ટનો ઉપયોગ કરીને દિવસમાં બે ક્લોરાઇડ ટૂથપેસ્ટનો ઉપયોગ કરો. પછી જ્યારે તમે વખત તમારા દાંત સાફ કરો. પછી જ્યારે તમે વખત તમારા દાંતની પેસ્ટને થૂંકી નાંખો, સમાપ્ત કરો ત્યારે તમારા દાંતની પેસ્ટને થૂંકી નાંખો, પરંતુ, કોગળા ન કરો!

اپنے دانتوں کو دن میں دو بار فلورائڈ ٹوتھ پیسٹ سے برش کریں. جب برش مکمل کرلیں تو ٹوتھ پیسٹ کو تھوک دیں، مگر کلی نہ کریں

Czyść zęby dwa razy dziennie używając pasty z fluorem. Następnie, kiedy skończysz, wypluj ale nie płucz!








Toothbrushing Chart

Make your teeth sparkle and shine this summer



	Night	Morning	
			Monday
)			Tuesday
			Wednesday Thursday
Keen			Thursday
			Friday
			Saturday
			Sunday





Remember visiting the Dentist is FREE for children!





What Does the Dentist Do?

The Dentist is a doctor who is trained to care for teeth.

When you visit for a check-up, your Dentist will,

- Look at your teeth and gums to check for any problems.
- •The dentist also wants to make sure your teeth are developing properly as you grow.
 - •The dentist will show you how to brush your teeth.

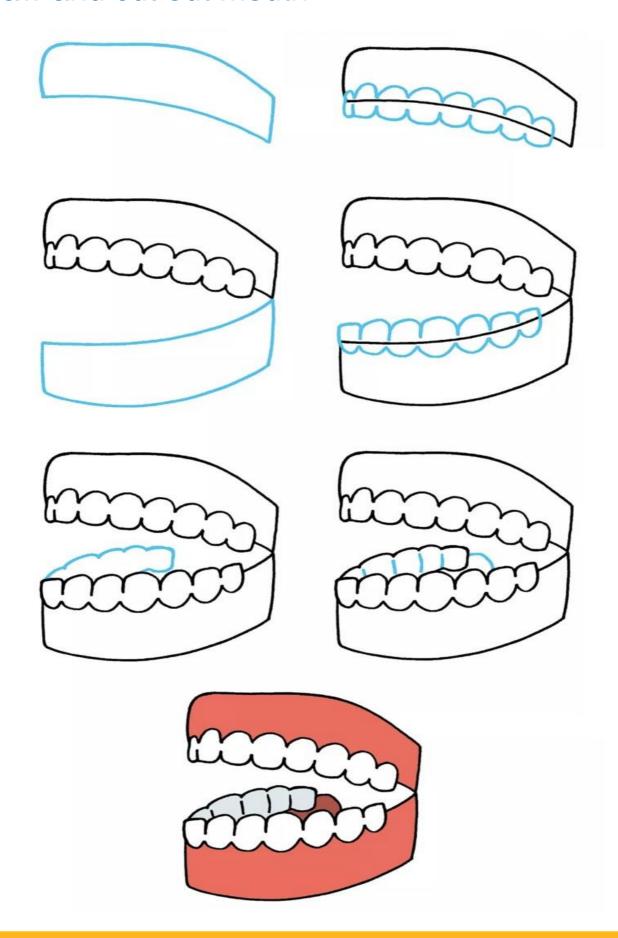
It's important to visit your Dentist every 6 months to make sure

you're taking good care of your

teeth and that your teeth and gums are healthy.



Draw and cut out mouth.





Please scan the QR code to visit the Whittington Health Oral Health website and learn more:



Leaflet by the Whittington health oral health improvement team

Patient advice and liaison service (PALS)

If you have a compliment, complaint or concern please contact our PALS team on 020 7288 5551 or whh-tr.whitthealthPALS@nhs.net

If you need a large print, audio or translated copy of this leaflet please contact us on 020 7288 3182. We will try our best to meet your needs.

Twitter.com/WhitHealth Facebook.com/WhittingtonHealth

Whittington Health NHS Trust Magdala Avenue London N19 5NF Phone: 020 7272 3070 www.whittington.nhs.uk

Date published: 10/03/2023 Review date: 10/13/2025

Ref: SC/DentServ/N&RCAPOHCwZS/01

© Whittington Health Please recycle

