#### SEND INCLUSION

Miss Guede-Inclusion team





#### MEET THE INCLUSION TEAM



Ms Rawat-Assistant Head/SENCo



Ms Angela- Inclusion Teaching assistant (SPALT)



Ms Seema- All Child



Ms Sam- Family Support Manager



Ms Tess- Place2Be Therapist



Ms Guede- Inclusion Teaching assistant (SEND)

#### CONTENT

What does inclusion mean?

What do we offer at Brentfield?

Why do we need to reduce the worry within our community?

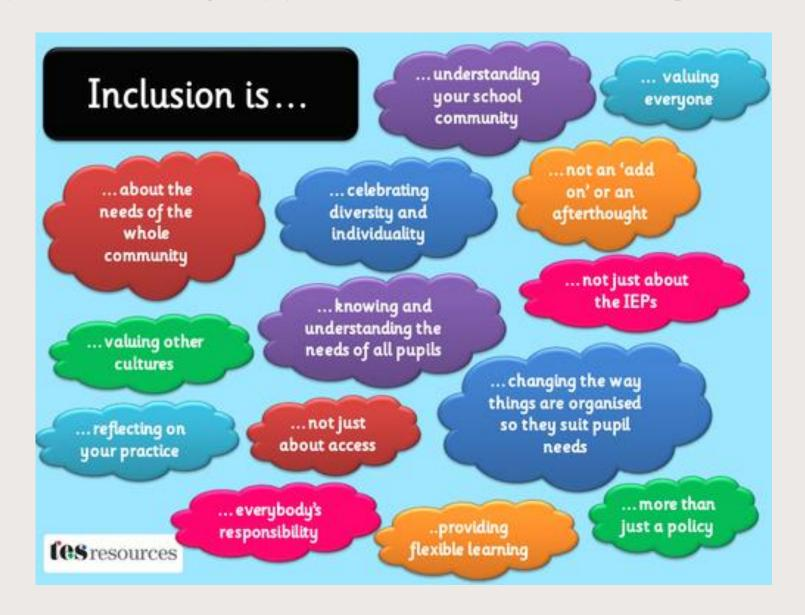
What is an EHCP?

How does an EHCP provide support for your child?

Your Support is KEY



#### WHAT DO WE MEAN BY INCLUSION?





Classroom setting-Early interventions

> Graduated Approach Framework



Speech and Language Therapy-SALT

#### WHAT DO WE OFFER AT BRENTFIELD?



Place2Be

AllChild

Occupational Therapy



Tools

Success

#### Aspirations

# WHY DO WE NEED TO REDUCE THE WORRY WITHIN OUR COMMUNITY?



Language

Positive approach

Superpower

Mindset

## Children with high needs

# WHAT IS AN EDUCATIONAL HEALTH CARE PLAN (EHCP)?



What is required for an EHCP?



## Brentfield Primary School Children of Today Champions of Tomorrow

+‡+

.*		
	Activity/ evidence	Tick when completed
Discu	ssion with parents regarding possibility of application	
Paren	nts on board?	
1st Ini	itial school assessment (ASSES)	
Obse	rvations in class	
Obse	rvations in unstructured times	
Provi	sional plan in place (PLAN)	
Provi	sion Map	
Chror	nology of interventions (DO)	
2 <sup>nd</sup> In	itial school assessment (REVIEW)	
1 -	attainment – provide clear evidence of whether pupil is performing outside age-	
-	ed expectations and their predicted pathways nt voice form	
Teach	ner/School contributions form	
Spee	ch and Language referral- where appropriate	
BOAT	referral- where appropriate, ASD	
Inter	vention First referral-where appropriate, SEMH	П
1		
1 -	profile and ISP- 1-page profiles, personalised timetables, transition support plans where appropriate	
-	dance data	
ı	assessments, behaviour support plans, pastoral records and/or behaviour logs- e appropriate	
School the co	ol reports, providing information about what is/is not currently working well across urriculum – this can include teacher feedback, observations records, ning/checklists, and annotated pupil work samples, as appropriate	





School, social care and health

# HOW DOES AN EHCP PROVIDE SUPPORT FOR YOUR CHILD?

Legal document providing targeted support



#### Teamwork

#### Early identification

## YOUR SUPPORT IS KEY




Communication













# HOLISTIC APPROACHTHE WHOLE CHILD

#### Ms Sharon -Family Practitioner

PERSONALISED
INDIVIDUAL
PARENT
TRAINING - PIPT





### PERSONALISED INDIVIDUAL PARENT TRAINING -PIPT

Programme developed with South London and Maudsley and King's College London.

Based on attachment theory and social learning theory.

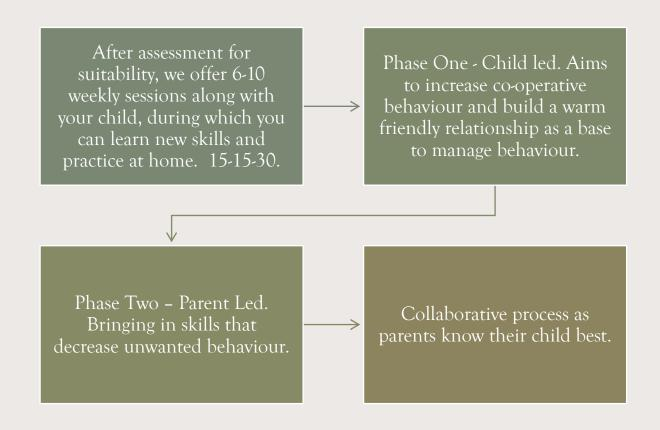
Specialist support in how to build on their parenting skills and better manage behaviour of concern.

Aims to promote positive child/parent relationships, improving pro-social behaviour and reducing unwanted behaviour.

Your children want your attention!



# HOW DOES PIPT WORK?





#### Speech and Language Therapy Service

Occupational Therapy service

#### NEXT TIME

Coffee mornings

Brent parent carer forum

## QUESTIONS?

